Sunday, August 9, 2020

Prepare for the First Day





Frank Augustus Miller Middle School



Sunday, August 9, 2020

⋆ Students:

- ★ Practice logging into your Chromebook with your RUSD account (personal Gmail or email account <u>MAY NOT</u> be used)
- ★ If you are using a personal device or computer, practice logging into Google using your RUSD account.
- ★ Go to Clever and select the Google Classroom app.
- ★ Clever will automatically open if using an RUSD Chromebook.
- ★ If using a personal device, go to the FAMMS website and click on the blue Clever button located in the Shortcuts menu on the right side of the screen.

Chromebook Login

★ Username

- Username: Is your RUSD email address
- First name+last name+last 3-digits of student ID number
- Example: <u>juangarcia482@riversideunified.org</u>

★ Password

- New RUSD Students: Password is Welcome1 (Capital W)
- Returning RUSD Students: Password is the same as you used last year. <u>Click here if you forgot your password</u>.

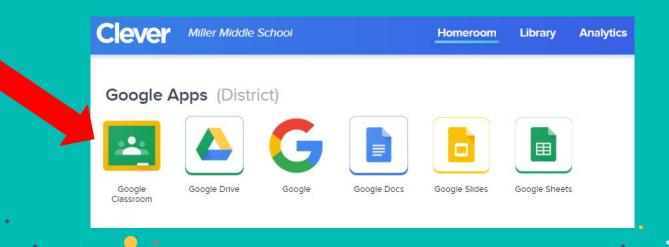
Open Clever

- ⋆ Chromebook: go to the open Clever tab window
- ⋆ Personal Device: click on this <u>Clever link</u>




Open Google Classroom

- ★ In Clever, scroll down to the Google Apps section
 - ★ Click on Google Classroom



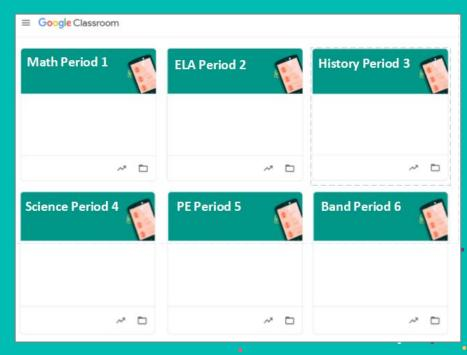
Google Classroom

- ★ Chromebook: go to the open Clever tab window
- * Personal Device: click on this Clever link



Google Classroom

- ★ In Clever, scroll down to the Google Apps section
- ★ Click on Google Classroom
- ★ You will see your 6
 FAMMS Google
 Classrooms by Period
 (they may not be in numerical order)





Monday, August 10, 2020



First Day of School



Frank Augustus Miller Middle School



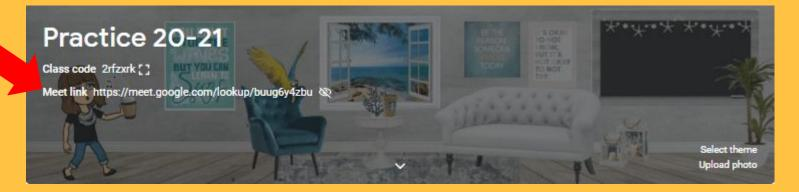


7:45 AM:

- ★ Log on to your Chromebook or personal device with your <u>RUSD Google</u> user name and password
- ★ Be aware that you MUST be logged in with your RUSD Google Account <u>NOT</u> a personal Google Account.
- You are not able to enter your Google Meets class using a personal Google account.

7:50 AM

- ★ Go to <u>Clever</u> and select Google Classroom
- ★ Click on your 1st Period Class
- ★ Click on the Google Meet link in the banner at the top of your 1st Period Google Classroom



.7:55 AM



8:00 - 8:50 AM





8:50 - 8:59 AM












9:00 - 9:55 AM



Independent Work



9:55 - 10:14 AM





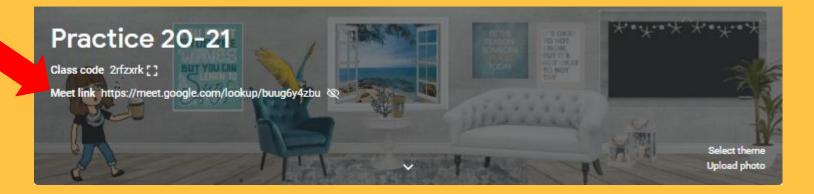






10:14 AM

- ★ Go to your 3rd Period Google Classroom
- ★ Click on the Google Meet link in the banner at the top of your 3rd Period Google Classroom



10:15 - 11:05 AM





11:05 - 11:14 AM







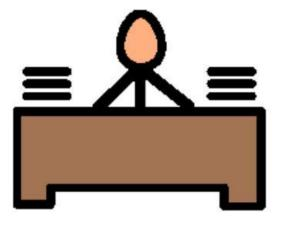




11:15 AM- 12:10 PM.



Independent Work



12:10 - 12:55 PM



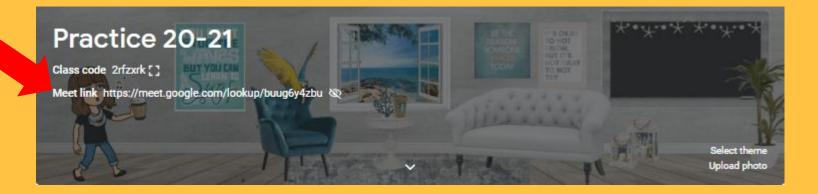






12:54 PM

- ★ Go to your 5th Period Google Classroom
- ★ Click on the Google Meet link in the banner at the top of your 5th Period Google Classroom



12:55 - 1:45 PM





1:45 - 1:55 PM











1:55 - 2:50 PM



Independent Work

