Sunday, August 9, 2020 Prepare for the First Day of School

Frank Augustus Miller Middle School

Sunday August 9th

Sunday, August 9, 2020

- Students:
 - Practice logging into your Chromebook with your RUSD account (personal Gmail or email account <u>MAY NOT</u> be used)
 - If you are using a personal device or computer, practice logging into Google using your RUSD account.
 - Navigate to Clever and select the Google Classroom app.
 - Clever will automatically open if using an RUSD Chromebook.
 - If using a personal device, go to the FAMMS website and click on the blue Clever button located in the Shortcuts menu on the right side of the screen.

Chromebook Login

Username

- Username: Is your RUSD email address
- First name+last name+last 3-digits of student ID number
- Example: juangarcia482@riversideunified.org

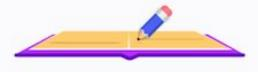
D Password

- New RUSD Students: Password is Welcome1 (Capital W)
 - Returning RUSD Students: Password is the same as you used last year. <u>Click here if you forgot your password</u>.

Open Clever

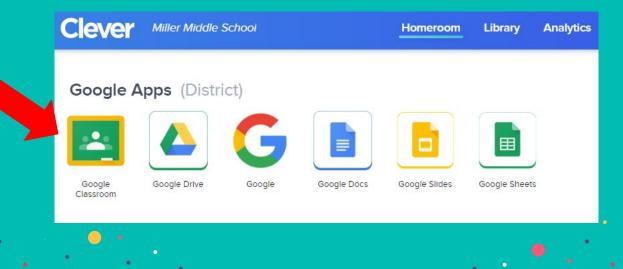
- Chromebook: go to the open Clever tab window
- Personal Device: click on this <u>Clever link</u>






Open Google Classroom

In Clever, scroll down to the Google Apps section
 Click on Google Classroom



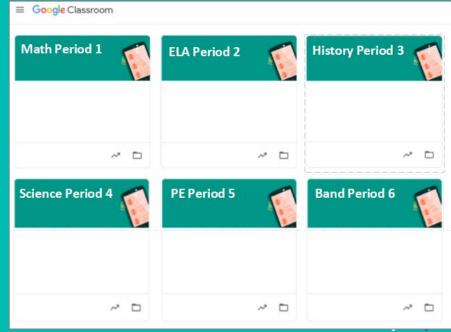
Google Classroom

- Chromebook: go to the open Clever tab window
- Personal Device: click on this <u>Clever link</u>



Google Classroom

- In Clever, scroll down to the Google Apps section
- Click on GoogleClassroom
 - You will see your 6
 FAMMS Google
 Classrooms by Period
 (they may not be in numerical order)



You are now ready for the First Day of School!



Monday August 10th




7:45 AM

 Log on to your Chromebook or personal device with your <u>RUSD Google</u> user name and password

- Be aware that you MUST be logged in with your
 RUSD Google Account <u>NOT</u> a personal Google
 Account.
 - I You are not able to enter your Google Meets class using a personal Google account.

7:50 AM

- Go to <u>Clever</u> and select Google Classroom
- Click on your 1st Period Class
- Click on the Google Meet link in the banner at the top of your 1st
 Period Google Classroom



7:55 AM



8:00 - 8:50 AM





8:50 - 8:59 AM

N

RESTROOM







9:00 - 9:55 AM



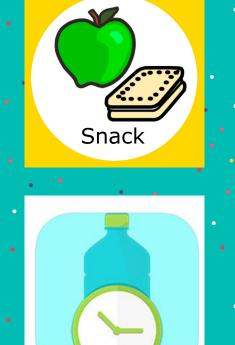
Independent Work

9:55 - 10:14 AM





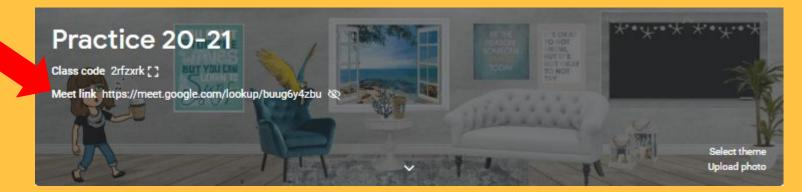




10:14 AM

Navigate to your 3rd Period Google Classroom

 Click on the Google Meet link in the banner at the top of your 3rd Period Google Classroom



10:15 - 11:05 AM





11:05 - 11:14 AM



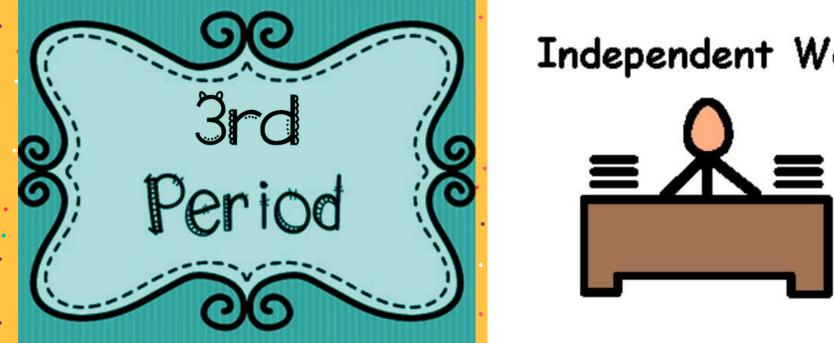








11:15 AM- 12:1



Independent Work

12:10 - 12:55 PM






RESTROOM

12:54 PM

Navigate to your 5th Period Google Classroom

 Click on the Google Meet link in the banner at the top of your 5th Period Google Classroom



12:55 - 1:45 PM





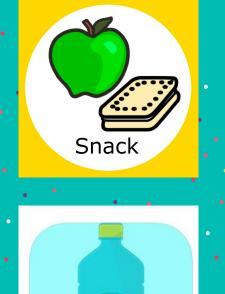
1:45 - 1:55 PM





A M





1:55 - 2:50 PM





<u>≡⊼≡</u>

2:50 PM